Kinetic Analysis of Alkane Polychlorination with Molecular Chlorine. Chlorine Atom/Monochloride Geminate Pairs and the Effect of Reactive "Cage Walls" on the Competition between Monochloride Rotation and Chlorine Atom Escape¹

K. D. Raner, J. Lusztyk, and K. U. Ingold*

Contribution from the Division of Chemistry, National Research Council of Canada, Ottawa, Ontario, Canada K1A 0R6. Received June 19, 1987. Revised Manuscript Received December 17, 1987

Abstract: The free-radical chlorination of alkanes produces polychlorides even at low conversions. These are formed by reaction of chlorine atom/monochloride (or dichloride) geminate pairs. This process has been studied in detail in various solvent systems, and a kinetic scheme has been proposed. Deviations from this scheme have been rationalized as being due to competition between monochloride rotation and reaction of the chlorine atom with reactive molecules in the "cage walls" surrounding the chlorine atom/chloride geminate pair. Analysis of the dichloride products supports the suggestion that monochloride rotation is not completely "free" within the lifetime of the geminate pair.

Frank and Rabinowitsch's concept of a "cage" effect on the combination of radical pairs in solution is well established, although "the precise definition of the dimensions or other characteristics of this solvent property remains a problem today".4 A necessary requirement for the experimental observation of a cage effect is that the cage contains two nonconnected⁵ entities that can react with one another on a time scale comparable to the diffusion of one entity out of the cage. In order to achieve the necessary high mutual reactivity virtually all previous work has been concerned with radical pairs.⁶ In 1985 Skell and Baxter⁷ reported an unusual and extremely interesting example of a non-radical-pair cage effect in the radical-chain chlorination of alkanes by molecular chlorine in inert perhalogenated solvents. At low alkane concentrations rather high yields of di- and trichlorides were produced even at very low conversions, a result that was rationalized⁷ as a cage effect arising from the high reactivity of the free chlorine atom (see Scheme I). The high reactivity of Cl^{*} allows reaction with the "cage wall" to compete with diffusion. One component of this wall is the monochloride RCl formed in step (i). Reaction "incage" of the Cl*/RCl "geminate pair" leads to the formation of dichloride R_HCl₂, while a second in-cage reaction of the Cl^o/ R_HCl₂ geminate pair can yield trichloride, R_{2H}Cl₃. Dichlorides (and trichlorides) can therefore be formed under conditions where the overall consumption of RH is negligible. That is, dichlorides (and trichlorides) can be produced by routes other than a diffusive encounter of a "free" chlorine atom with a molecule of monochloride (or dichloride), i.e., by routes that do not involve a Cl*/RCl (or Cl*/R_HCl₂) "diffusive pair".

It is obvious that the monochloride/polychloride (=M/P) ratio [where P = dichloride (D) + trichloride (T)] must depend on the nature of the cage wall, since this will affect the "escape"1b of the Cl atom from in-cage RCl. That is, the precise nature of the medium in which RH is being chlorinated must influence the extent to which the Cl*/RCl geminate pairs formed in step (i) react with one another. Thus, at low RH concentrations in perhalogenated solvents the only reactive wall component will be the geminate RCl (or R_HCl₂). However, wall reactivity must increase as the concentration of RH increases. It will also increase in the presence of benzene^{8,9} or a second H-atom donor, R'H. Under such conditions the M/P ratio will have a higher value than at low [RH] in an unreactive solvent. If we assume that the reactions shown in Scheme I are irreversible (on a cage time scale), a simple kinetic analysis¹⁰ yields eq 1, where the bars above the reactants refer to cage wall concentrations, not to bulk concen-

$$\frac{[M]}{[D] + [T]} = \frac{[M]}{[P]} = \frac{k_{d} + k_{a}[\overline{RH}] + k_{b}[\overline{C_{6}H_{6}}] + k_{c}[\overline{R'H}]}{k_{e}[\overline{RCl}]}$$
(1)

Our interest⁸ in these unusual cage reactions was further stimulated by a report9 "that benzene precludes multiple chlorinations", there being "no detectable polychloride formation" upon photochlorination of 0.1 M 2,3-dimethylbutane (DMB) in "benzene (2.5-11 M) as solvent". This result is inconsistent with Scheme I and eq 1, and we therefore decided to reinvestigate the effect of benzene on M/P ratios. As we report herein, we have discovered not only that polychlorides are indeed produced at $[C_6H_6] > 2.5$ M but also that a much more interesting phenomenon occurs. According to eq 1, in an inert diluent at a constant substrate concentration (=[RH] = constant) and with no second H donor ([R'H] = 0), a plot of M/P vs the mole fraction of C_6H_6 $(\equiv [C_6H_6])$ should be linear. This was not the case. Less polychlorinated products were formed at high [C₆H₆] than would have been predicted by extrapolation from low [C₆H₆]. The same phenomenon was observed if [RH] was increased in the absence of C₆H₆ and R'H; i.e., the M/P ratio increases more rapidly with an increase in [RH] than predicted by extrapolation from low [RH]. These unexpected results and our explanation of them are described below.

Experimental Section

General Procedures. Chlorine (7% in nitrogen) was bubbled through deoxygenated solutions of the alkane being investigated at room tem-

and a 60% yield of dichlorides.9

^{(1) (}a) NRCC No. 28740. (b) "Escape" is used to describe diffusion from the cage in which the Cl* atom is formed and its reaction while still in this solvent cage with molecules other than the monochloride that form a part of

the "cage wall".

(2) NRCC Research Associate 1986-1987.

(3) Franck, J.; Rabinowitsch, E. Trans. Faraday Soc. 1934, 30, 120-131. (4) Koenig, T.; Fischer, H. In Free Radicals; Kochi, J. K., Ed.; Wiley: New York, 1973; Vol. 1, Chapter 4.

I.e., not biradicals, for example.

⁽⁶⁾ For studies on caged radical pairs in which rotation competes with combination, see, e.g.: Kopecky, K. R.; Gillan, T. Can. J. Chem. 1969, 47, 2371-2386. Greene, F. D.; Berwick, M. A.; Stowell, J. C. J. Am. Chem. Soc. 1970, 92, 867-874. Koenig, T.; Owens, J. M. Ibid. 1973, 95, 8484-8486. Lee, K.-W.; Horowitz, N.; Ware, J.; Singer, L. A. Ibid. 1977, 99, 2622-2627. Doering, W. v. E.; Birladeanu, L. Ibid. 1986, 108, 7442-7444; 1987, 109, 1286. For related studies in which rotation affects the combination to discrete interior of the combination of the combination to discrete interior of the combination of the proportionation ratio for caged radical pairs, see: Schuh, H.-H.; Fischer, H. Helv. Chim. Acta 1978, 61, 2463-2481. Lehni, M.; Fischer, H. Int. J. Chem. Kinet. 1983, 15, 733-757. Lipscher, J.; Fischer, H. J. Phys. Chem. 1984, 88,

⁽⁷⁾ Skell, P. S.; Baxter, H. N., III J. Am. Chem. Soc. 1985, 107, 2823-2824.

Bunce, N. J.; Ingold, K. U.; Landers, J. P.; Lusztyk, J.; Scaiano, J. C. J. Am. Chem. Soc., 1985, 107, 5464-5472.
 Skell, P. S.; Baxter, H. N., III; Tanko, J. M.; Chebolu, V. J. Am.

Chem. Soc. 1986, 108, 6300-6311.

⁽¹⁰⁾ Trichloride does not appear on the right-hand side of this equation because it is formed at the expense of dichloride. The quantity of trichlorides plus the quantity of dichlorides together constitute P.
(11) Under the same conditions in CFCl₃ there was a 40% yield of mono-

Scheme I

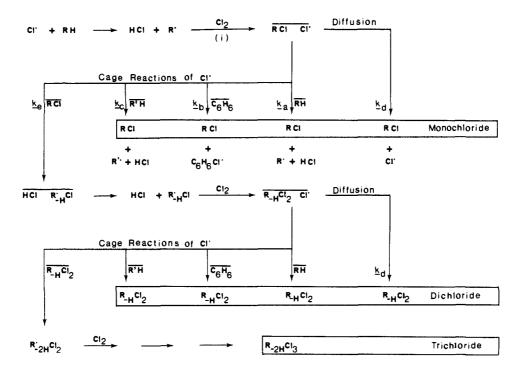


Table I. GC Retention Times and Some Representative Relative Yield Data Showing the Patterns of Di- and Trichloride Products Formed by In-Cage Polychlorination of 2,3-Dimethylbutane

		product pattern			
product	GC retn time, ^a min	0.5 M DMB in CCl ₄	neat DMB	0.5 M DMB in 7.5 M c-C ₆ H ₁₂	0.5 M DME in C ₆ H ₆
	N	Ionochlorides			
2-ClDMB	10.57	0.55	0.63	0.72	9.94
1-CIDMB	11.64	(1.00)	(1.00)	(1.00)	(1.00)
		Dichlorides			
2,3-Cl ₂ DMB	13.90	0.44	0.70	0.89	3.04
$1,1-Cl_2DMB^b$	14.05	(1.00)	(1.00)	(1.00)	(1.00)
$1,2-Cl_2DMB^b$	14.85	(1.00)	(1.00)	(1.00)	(1.00)
1,3-Cl ₂ DMB	15.56	1.02	0.81	0.96	1.06
1,1'-Cl ₂ DMB	16.32	0.37	0.34	0.34	c
dl-1,4-Cl ₂ DMB ^d	16.90	0.30	0.18	0.28	c
meso-1,4-Cl ₂ DMB ^d	16.93	0.47	0.45	0.37	c
$100D/(M+D+T)^{\epsilon}$		23.4%	1.7%	1.1%	0.9%
		Trichlorides			
	17.93	0.24	c	c	c
	18.05	0.26	c	c	c
1,2,3-Cl ₃ DMB	18.41	(1.00)	c	c	c
	18.83	0.80	c	c	c
	19.01	0.74	c	c	c
$100T/(M+D+T)^f$		3.2%	<0.05%	<0.05%	<0.05%
$100(M + D + T)/(RH + M + D + T)^g$		3.2%	0.9%	10.0%	9.7%

^a For GC conditions see Experimental Section. ^bGC peaks due to these two compounds could not be resolved. It is likely that the main (possibly sole) isomer in this pair is 1,2-Cl₂DMB (see ref 15). ^cToo small to detect. ^dPeaks due to these two compounds were not easy to resolve. ^ePercentage yield of dichlorides (relative to total chlorides). ^fPercentage yield of trichlorides (relative to total chlorides). ^ePercentage conversion of DMB calculated from the relative amounts of RH, M, D, and T at the end of the reaction.

perature and with exposure to ambient light. The inert diluent was CCl_4 in all cases, and care was taken to prevent evaporative losses. The conversion of the alkane was limited to $\leq 10\%$. Products were analyzed in triplicate on a Varian 3700 gas chromatograph fitted with a 100 m \times 0.25 mm (i.d.) 007 methyl silicone column. The column temperature was held at 60 °C for the first 7 min and was then increased, generally at 20 °C/min to a final temperature of 230 °C. However, in order to resolve the peaks due to trans-1,4- and cis-1,3-dichlorocyclohexanes, it was necessary after the initial 7 min at 60 °C to increase the temperature by only 5 °C/min to a final temperature of 140 °C (under these conditions the trichlorocyclohexanes were not eluted from the column). In all cases, the flow rate through the column was 4 mL/min and the injector port and detector were held at 130 and 300 °C, respectively.

Two alkanes, RH, were chlorinated: 2,3-dimethylbutane (DMB) and cyclohexane. With DMB we could observe GC peaks due to the two

monochlorides, to six (or seven)¹² out of seven possible dichlorides, and to five trichlorides. With cyclohexane we could observe GC peaks due

^{(12) 1,1-}Cl₂DMB and 1,2-Cl₂DMB were found to have identical GC retention times. Since the chlorine atom in, e.g., CH₃CH₂CH₂CH₂CH₂Cl makes the hydrogens in the CH₂Cl group less reactive toward an attacking Cl atom than those in the CH₃ group. It is probable that 1,2-Cl₂DMB is the predominant component of this GC peak. This conclusion receives additional support from the study of Everly et al. If of the photochlorination of 1-chloro-2,3-dimethylbutane in CCl₄ at 30-40 °C. In order of increasing GC retention times: 1,2-, 1,3-, and 1,4- (shown to be a mixture of *meso* and *dl* isomers) dichlorides of DMB were obtained in the proportions 3:4:5, respectively, together with two other minor products presumed to be isomeric dichlorides. Separation of the products by preparative GC followed by IH NMR apparently did not reveal any 1,1-Cl₂DMB as an "impurity" in the 1,2-Cl₂DMB.

Table II. GC Retention Times and Some Representative Relative Yield Data Showing the Patterns of Di- and Trichloride Product Formed by In-Cage Polychlorination of Cyclohexane

		product pattern			
product	GC retn time, min	0.5 M c-C ₆ H ₁₂ in CCl ₄	neat c-C ₆ H ₁₂	0.5 M c-C ₆ H ₁₂ in DMB	0.5 M c-C ₆ H ₁₂ in C ₆ H ₆
	N	Ionochloride			
c-C ₆ H ₁₁ Cl	13.63 (15.79)				
	1	Dichlorides			
1,1-C ₆ H ₁₀ Cl ₂	16.20 (20.46)	0.18	0.14	0.17	0.33
trans-1,2-C ₆ H ₁₀ Cl ₂	17.33 (22.78)	(1.00)	(1.00)	(1.00)	(1.00)
trans-1,3-C ₆ H ₁₀ Cl ₂	17.56 (23.26)	0.52	0.25	0.30	0.75
trans-1,4-C ₆ H ₁₀ Cl ₂	17.64 (23.38)	0.28	0.14	0.22	0.81
cis-1,3-C ₆ H ₁₀ Cl ₂	17.64 (23.46)	0.74	0.60	0.85	1.38
cis-1,4-C ₆ H ₁₀ Cl ₂	18.18 (24.65)	0.27	0.08	0.16	0.57
cis-1,2-C ₆ H ₁₀ Cl ₂	18.31 (24.94)	0.07	0.03	0.05	0.12
$100D/(M+D+T)^b$		24.8%	1.0%	3.9%	1.4%
	-	Trichlorides			
	18.94	0.30	c	c	c
	19.32	0.18	c	c	c
	19.68	0.15	c	c	c
	19.96	(1.00)	c	c	c
	20.19	0.20	c	c	c
	20.27	0.35	c	c	c
$100T/(M+D+T)^d$		4.5%	<0.05%	<0.05%	<0.05%
$100(M + D + T)/(RH + M + D + T)^e$		4.3%	1.2%	8.2%	9.2%

^aFor GC conditions see Experimental Section. The numbers in parentheses refer to the slower rate of temperature increase of the column (5 °C/min). ^bPercentage yield of dichlorides (relative to total chloride). ^cToo small to detect. ^dPercentage yield of trichlorides (relative to total) chlorides). Percentage conversion of c-C₆H₁₂ calculated from the relative amounts of RH, M, D, and T at the end of the reaction.

to the monochloride, to all seven possible dichlorides, and to six trichlorides

The DMB dichlorides and one of the DMB trichlorides (1,2,3-) were identified by comparison of their GC retention times (see Table I) with those of synthesized authentic materials.

Four of the seven cyclohexane dichlorides were identified by comparison of their GC retention times with those of authentic materials obtained from commerical sources (cis-1,2 and cis- and trans-1,4) or synthesized (trans-1,2). Of particular help in identifying the other dichlorocyclohexanes was a detailed report by Russell et al. 15 on the photochlorination of chlorocyclohexane. All seven dichlorides were unequivocally identified. In order of increasing GC elution times, on two different columns run under different conditions, they were 1,1-, trans-1,2-, trans-1,3-, trans-1,4-, cis-1,3-, cis-1,4-, and cis-1,2-dichlorocyclohexanes.¹⁵ The order of GC retention times in our own experiments is identical (see Table II).

Synthesis of DMB Dichlorides. 2,3-Cl₂DMB was prepared by photochlorination of 2-ClDMB¹⁶ in benzene by bubbling 7% Cl₂ in N₂ through the solution while irradiating with a tungsten filament lamp. The ¹H NMR spectrum was identical with that reported.17

1,1-Cl₂DMB was synthesized as follows: 2,3-Dimethylbut-1-ene was converted to the epoxide with m-chloroperbenzoic acid, and the epoxide was then rearranged to 2,3-dimethylbutanal by treatment with boron trifluoride etherate in CH2Cl2 at room temperature: ¹H NMR (CDCl3) δ 0.80 (3 H, d, J = 7 Hz, CH₃), 0.96 (3 H, d, J = 7 Hz, CH₃), 1.00 (3 H, d, J = 7 Hz, CH₃), 1.6-2.2 (2 H, m, CHCH), 9.53 (1 H, d, J = 2Hz, CHO). The aldehyde was converted to 1,1-Cl₂DMB by treatment with PCl₅ at room temperature: ¹H NMR (CCl₄) δ 0.8-1.0 (9 H, br, 3 CH₃), 1.5-2.0 (2 H, m, CHCH), 5.53 (1 H, d, J = 6 Hz, CHCl₂).

1,2-Cl₂DMB was prepared by addition of Cl₂ to 2,3-dimethylbut-1-ene. The 1H NMR spectrum was identical with that reported.14

1,3-Cl₂DMB was prepared by a literature procedure 18 and had the appropriate ¹H NMR spectrum.

1,1'-Cl₂DMB was prepared by treating the corresponding diol^{19,20} with

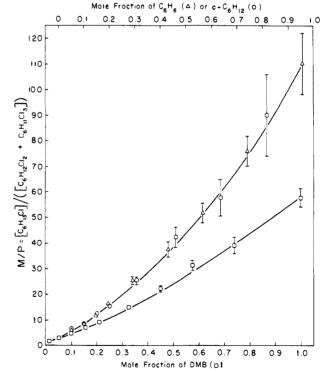


Figure 1. Photochlorination of 2,3-dimethylbutane at room temperature. Monochloride/polychloride ratio as a function of the mole fraction of X, with CCl₄ as the inert diluent. D, RH = DMB, X = DMB; Δ, RH = 0.5 M, DMB, $X = C_6H_6$; O, RH = 0.5 M DMB, $X = c-C_6H_{12}$. See also footnote 22. The error bars were calculated assuming a 0.1% error (based on total chloride yields) in the yields of mono-, di-, and trichlorides.

thionyl chloride and pyridine in CCl₄ at reflux for 10 h: ¹H NMR $(CDCl_3) \delta 0.92 (6 H, d, J = 6 Hz, C(CH_3)_2), 1.60 (2 H, m, CHCH),$ 3.65 (4 H, m, C(CH₂Cl₂)₂).

meso-1,4-Cl₂DMB was prepared from meso-2,3-dimethylsuccinic acid21 and had the appropriate 1H NMR spectrum.

⁽¹³⁾ See, e.g.: Poutsma, M. L. In Free Radicals; Kochi, J. K., Ed.; Wiley: New York, 1973; Vol. 2, Chapter 15.
(14) Everly, C. R.; Schweinsberg, G.; Traynham, J. G. J. Am. Chem. Soc.

^{1978, 100, 1200-1205.} (15) Russell, G. A.; Ito, A.; Konaka, R. J. Am. Chem. Soc. 1963, 85,

^{2988-2991.} (16) Brown, M. C.; Fletcher, R. S. J. Am. Chem. Soc. 1949, 71,

⁽¹⁷⁾ Olah, G. A.; Bollinger, J. M. J. Am. Chem. Soc. 1967, 89, 4744-4752.
(18) Griesbaum, K.; Rehman, Z. J. Am. Chem. Soc. 1970, 92, 1416-1418.
(19) Kadin, S. B. J. Org. Chem. 1966, 31, 620-622.
(20) Bogatskaya, Z. D.; Osipchuk, V. P.; FuPiao, Ti.; Gol'mov, V. P. Zh. Obshch. Khim. 1962, 32, 2282-2283.

⁽²¹⁾ Diversi, P.; Ingresso, G., Lucherini, A. J. Chem. Soc., Dalton Trans.

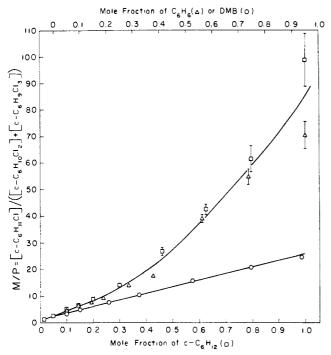


Figure 2. Photochlorination of cylohexane at room temperature. Monochloride/polychloride ratio as a function of the mole fraction of X, with CCl₄ as the inert diluent. \square , RH = c-C₆H₁₂, X = c-C₆H₁₂; O, RH = 0.5 M c-C₆H₁₂, X = DMB; Δ , RH = 0.5 M c-C₆H₁₂, $X = C_6H_6$. See also footnote 22. The error bars were calculated assuming a 0.1% error (based on total chloride yields) in the yields of mono-, di-, and trichlorides.

dl-1,4-Cl₂DMB, the remaining DMB dichloride, was assumed to be responsible for the remaining GC peak on the basis of its retention time (almost identical with that of meso-1,4-Cl₂DMB, see Table I) and of the proof of Everly et al.14 that the photochlorination of 1-ClDMB yields a mixture of meso- and dl-1,4-dichlorides that were not resolved under their GC conditions.12

Synthesis of 1,2,3-Cl₃DMB. This trichloride was synthesized by the photochlorination (7% Cl₂ in N₂, tungsten lamp) of 2,3-Cl₂DMB in CCl₄·1H NMR (CCl₄) δ 1.80 (9 H, br, 3 CH₃), 3.83 (1 H, d, J = 12 Hz, one of CH_2Cl), 4.07 (1 H, d, J = 12 Hz, one of CH_2Cl).

Results

Plots of the M/P ratios obtained with 0.5 M DMB in the presence of varying mole fractions of benzene with CCl₄ as the inert diluent and of M/P ratios obtained in the absence of benzene at various DMB mole fractions in CCl4 (up to and including neat DMB) show pronounced curvature (see Figure 1).²² Similarly, plots of the M/P ratios obtained with cyclohexane (0.5 M c-C₆H₁₂/C₆H₆/CCl₄ and c-C₆H₁₂/CCl₄ systems) also show pronounced curvature (see Figure 2).²² The curvature of such plots is not, however, necessarily confined to the effects induced by increasing concentrations of C₆H₆ or of the substrate itself. Thus, with 0.5 M DMB the addition of cyclohexane produced a curve that is essentially identical with that produced by benzene (see Figure 1).22 However, with 0.5 M c-C₆H₁₂ the addition of DMB produced an essentially linear increase in the cyclohexane M/P ratio (i.e., in $[c-C_6H_{11}Cl]/([c-C_6H_{10}Cl_2] + [c-C_6H_9Cl_3])$ (see Figure 2).²² This last system was, therefore, the only one studied that actually obeyed eq 1. The experimental data from which Figures 1 and 2 were constructed are available as supplementary material.

Discussion

We first address the question of whether Scheme I can account in a general way for our experimental results by considering the initial slopes of the plots of M/P vs mole fraction of the added reactant X from Figures 1 and 2. These slopes correspond to k_x/k_e [RCl], with the magnitude of the denominator dependent on the nature of RCl (and, hence, on the nature of RH). Ratios of initial slopes therefore yield the relative reactivities of different molecules in the cage wall of the geminate Cl*/RCl pair. These relative reactivities are not expected to differ greatly from relative reactivities of the same compounds reacting with Cl* atoms in diffusive encounters in bulk solution. For X = DMB, C_6H_6 , and $c-C_6H_{12}$ the initial slopes²³ are 39, 60, and 60 (RH = DMB, Figure 1) and 24, 38, and 36 (RH = $c-C_6H_{12}$, Figure 2), respectively, corresponding to relative reactivities of 1.0:1.5:1.5 and 1.0:1.6:1.5. Our earlier direct measurements of the absolute rate constants for reaction of free Cl* atoms with DMB and C₆H₆ yield⁸ a relative reactivity of 3.3×10^9 : $6.0 \times 10^9 = 1.0$:1.8, which we consider to be in satisfactory agreement with the 1.0:1.5-1.6 ratio measured from cage wall products, considering the difficulties involved in both experiments. Competitive chlorination of DMB/c-C₆H₁₂ mixtures in the absence of any cosolvent gave a relative reactivity of 1.0:1.9 for the formation of monochlorides.

What of the curvature in the M/P vs X mole fraction curves that is seen at higher concentrations of X? A possibility considered when we first discovered the phenomenon was that k_d increased as [X] increased. However, such an effect would appear to be too small to account for the magnitude of the upward curvature. Thus, calculation of the diffusion coefficient of Cl^{*} gave essentially the same value in CCl₄ at room temperature²⁴ as in DMB. Furthermore, it is difficult to see why, when X = DMB, a strong upward curvature would be produced for RH = DMB (Figure 1) but there would be no curvature for RH = $c-C_6H_{12}$ (Figure

We propose that the principal reason²⁶ for the nonlinearity of the plots of M/P vs X mole fraction is a direct consequence of the similar time scales that are involved for (1) the in-cage reaction of Cl' with molecules of X in the cage walls that confine the Cl*/RCl geminate pair and (2) the (partial) rotation of the geminate chloride molecule RCl (R_HCl₂). A partial rotation of the in-cage geminate chloride relative to the newly formed chlorine atom is, of course, essential if this molecule is to "present" a second H atom to the chlorine atom. Thus, at high [X] the reaction of Cl* with X in the walls of the geminate pair cage becomes competitive with rotation of geminate RCl. The proportion of Cl* attack on geminate RCl, and hence on the yield of polychlorides, is reduced to a greater extent by added X than would have been the case if RCl had had sufficient time to rotate before the Cl* atom reacted. At a given mole fraction of X, the degree of deviation from linearity of the M/P vs [X] plots will depend on the time required for (partial) rotation of the geminate RCl, the reactivity of the geminate RCl, and the reactivity of X. Some information regarding the first two factors can be derived from the ratio of the initial slopes²³ of the M/P vs [X] curves for RH = DMB/RH = $c-C_6H_{12}$ for X = DMB, C_6H_6 , and $c-C_6H_{12}$; these ratios, which correspond to $k_e[c-C_6H_{11}Cl]/k_e[\overline{C_6H_{13}Cl}]$, are 1.63, 1.58 and 1.67, respectively. The geminate monochloride from cyclohexane is therefore converted to dichlorides ca. 1.6 times as rapidly as the geminate monochlorides from DMB are converted to dichlorides. This rate difference, combined with a rate difference of 1.5-1.6 (vide supra) favoring Cl* atom attack on cage-wall cyclohexane over cage-wall DMB, provides a simple explanation for the smaller deviation from linearity of the plot

⁽²²⁾ Note that the point representing 0.05 mol fraction (i.e., 0.5 M) of the alkane for which the M/P ratios are being measured coincides with the points corresponding to zero mol fraction of benzene and zero mol fraction of the second alkane. For this reason, Figures 1 and 2 have two mole fraction scales. Note also that each point in these two figures was constructed from data as detailed as that contained in each of the four experiments listed in Tables I

⁽²³⁾ Calculated by linear regression using the first four data points. (24) The value obtained, viz., $5 \times 10^{-5} \, \mathrm{cm}^2 \, \mathrm{s}^{-1}$, is virtually identical with the experimentally measured diffusion coefficient for argon in CCl₄: viz., $^{25} \times 10^{-5} \, \mathrm{cm}^2 \, \mathrm{s}^{-1}$. The calculation was made with a conventional molecular dynamics simulation, by monitoring the mean squared displacement of the chlorine radical as a function of time

⁽²⁵⁾ Hildebrand, H.; Lamoreaux, R. H. Proc. Natl. Acad. Sci. U.S.A. 1974, 71, 3321-3324.

⁽²⁶⁾ I.e., changes in k_d may make a minor contribution to the curvature.

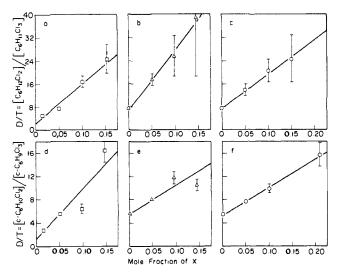


Figure 3. Dichloride/trichloride ratio as a function of the mole fraction of X, with CCl4 as the inert diluent, for room-temperature photochlorinations: (a) RH = DMB, X = DMB; (b) RH = 0.5 M DMB, X C_6H_{12} , (c) RH = 0.5 M DMB, X = c-C₆H₁₂; (d) RH = c-C₆H₁₂, X = c-C₆H₁₂; (e) RH = 0.5 M c-C₆H₁₂, X = C₆H₆; (f) RH = 0.5 M c-C₆H₁₂, X = DMB. The error bars were calculated assuming a 0.1% error (based on total chloride yields) in the yields of di- and trichlorides.

for RH = C_6H_{12} , X = DMB than for any of the other plots shown in Figures 1 and 2. That is, in this last system the geminate c-C₆H₁₁Cl in the cage wall can compete effectively for the geminate Cl* with the cage wall DMB even at high DMB mole fractions.

One would anticipate that the "second" set of cage processes shown in Scheme I (which leads to trichlorides) should show much the same features as the "first" set of cage processes (which leads to dichlorides). This is the case, as can be seen in Figure 3 in which the ratio of trichlorides T to dichlorides D has been plotted against the mole fraction of X. (The D/T ratios from which these plots were constructed are available as supplementary material.) Unfortunately, it is not possible to plot D/T vs X to mole fractions of $X \ge ca$. 0.15-0.20 because the trichloride yields become too small to measure, and even over this range of X values, the errors in D/T are much greater than the errors in M/P (cf., Figures 1 and 2). Nevertheless, the slopes of the lines in Figure 3 indicate that the cage-wall reaction that converts dichlorides to trichlorides occurs more rapidly (mean value = 2.3) for the cyclohexyl dichlorides than for the DMB dichlorides.

The simple idea that a chlorine atom is so extremely reactive that it can abstract hydrogen from the alkanes and the chloroalkane which form the cage wall surrounding it on a time scale comparable to that required for the molecules in the cage wall to reorient themselves leads to the interesting prediction that attack of Cl* on RCl in the Cl*/RCl geminate pair should give a "pattern" of dichlorides which differs from the pattern of dichlorides obtained in the reaction of a Cl^{*}/RCl diffusive pair. This is because the RCl in the Cl*/RCl geminate pair does not have sufficient time to rotate freely before the Cl* atom escapes1b from the cage in which it and RCl were formed. As a consequence, the pattern of dichlorides formed by the geminate pair should show a tendency for the two chlorine atoms in the product molecules to be closer to one another than would be the case for dichlorides formed from a diffusive encounter between a free chlorine atom and an RCl molecule under otherwise similar conditions. Our experimental results support this prediction.

Thus, if we examine cyclohexane (where the situation is somewhat simpler than with DMB because cyclohexane yields only a single monochloride), it is clear from Table II that while there is considerable "freedom" of rotation for chlorocyclohexane in the cage wall the dichloride patterns do differ from one solvent to another. The more reactive hydrogen atoms in chlorocyclohexane and those hydrogen atoms that are "closer" to the geminate chlorine atom will be attacked preferentially in the systems with

Table III. Sites of Attack as a Percentage of Total Attack by In-Cage Chlorine Atoms on Chlorocyclohexane under the Conditions Listed in Table II and for Free Chlorine Atom Attack on Chlorocyclohexane (Values Calculated Per Available Hydrogen²⁸)

GEMINATE PAIR CHLORINATION					
0.5M c-C ₆ H ₁₂ neat c-C ₆ H ₁₂		0.5M c+C ₆ H in DMB	0.5M c·C ₆ H ₁₂		
17.3 25.8 30.4 26.5		19.5 35.6 29.5	19.0 28.8 31.3 20.9		
DIFFUSIVE PAIR CHLORINATION					
0.5M c-C ₆ H ₁₁ C1		c-C ₆ H ₁₁ C1 in CCl ₄ at 40° (ref. 15)		0.5M c-C ₆ H ₁₁ Cl	
14.0 18.4 31.8		C1 14.0 16.8 30.5 38.7		C1 19.7 10.2 27.4 42.7	

the shorter in-cage lifetimes for the chlorine atom. Since cyclohexyl radicals invert very rapidly,27 it seems reasonable to assume that the chlorocyclohexyl radicals will adopt their preferred conformations before they react with a chlorine molecule (since $[Cl_2]$ was always <0.1 M). If this assumption is valid, the cis/trans ratio of dichlorides does not reflect the conformational preference for the abstraction of specific cis or trans hydrogen atoms from the geminate chlorocyclohexane, but rather, it would reflect the conformational preference of the transition state for reaction of the chlorocyclohexyl radical with chlorine:

$$c-C_6H_{10}Cl^* + Cl_2 \rightarrow c-C_6H_{10}Cl_2 + Cl^*$$

In Table III is shown the percentage of geminate attack at each position of chlorocyclohexane per available hydrogen at that position (viz., one at the 1-, four at the 2- and 3-, and two at the 4-position).²⁸ For 0.5 M c-C₆H₁₂ in CCl₄ there would, at first sight, appear to be essentially complete freedom for the rotation of in-cage chlorocyclohexane. [The (partial) rotation of RCl in the cage wall will be referred to hereafter as its freedom to rotate, in order to emphasize the relationship between the time required for rotation of RCl and the time required for escape1b of the Cl* atom from the cage.] It can be seen that the hydrogens at positions 2-4 are attacked about equally, only the hydrogen at position 1 showing deactivation by the gem-chlorine atom. However, this evidence is misleading, as can be seen from results obtained by ourselves²⁹ and by Russell et al.^{15,30} for the photochlorination of chlorocyclohexane in CCl₄, i.e., for the reaction of Cl^{*}/c-C₆H₁₁Cl diffusive pairs (see Table III). These results show that the percentage of attack at both the 1- and 2-position of chlorocyclohexane is lower for Cl^{\bullet}/c - $C_6H_{11}Cl$ diffusive pairs than for Cl^{\bullet}/c - $C_6H_{11}Cl$ geminate pairs. We conclude, therefore, that in the geminate Cl^o/c-C₆H₁₁Cl pair in 0.5 M c-C₆H₁₂/CCl₄ there is a preference for attack at the hydrogen atoms that are closer to the newly formed chlorine atom. This preference for the closer hydrogens is enhanced as the in-cage lifetime of the Cl^o/c-C₆H₁₁Cl geminate pair is reduced by using DMB as solvent and is even

⁽²⁷⁾ At room temperature, the rate constant for cyclohexyl radical inversion is 1.4×10^9 s⁻¹. See: Ogawa, E. Fessenden, R. W. J. Chem. Phys. 1964, 41, 994-998.

⁽²⁸⁾ This method of presentation was chosen so that the 4-position of

chlorocylohexane would not appear to be unduly unreactive.
(29) Photochlorination of 0.5 M chlorocyclohexane in neat CCl₄ gave the dichlorides (in percentages) noted: 1,1 (4.9%); trans-1,2 (22.6%); trans-1,3 (13.8%) trans-1,4 (13.5%); cis-1,3 (30.6%); cis-1,4 (11.5%); and cis-1,2 (3.1%).

⁽³⁰⁾ For comparison with the data shown in Table II the results of Russell et al. ¹⁵ at 40 °C give the following, normalized, yields of 1,1-, trans-1,2-, trans-1,3-, trans-1,4-, cis-1,3-, cis-1,4-, and cis-1,2-dichlorocyclocyclohexanes: 0.23, (1.00), 1.10, 0.66, 0.88, 0.59, and 0.09, respectively. The chlorocyclohexane concentration was not specified in this work.

Table IV. Geminate Pair and Diffusive Pair Sites of Attack as a Percentage of Total Attack by Chlorine Atoms on 1-Chloro-2,3-dimethylbutane

0.5 M DM6	0.5 M DMB neat D		0,5 M	DMB
in CCI4	in CCI4		in 7.5 M	
3.6 16 Me Me	9 8.5 Me	,Me 16.0	12.6 Me	15.3 Me
1.5 Me	21.0	сньсі	16.5 Me	-(cH ₂
н н	H	H T	H	H ²
Dist	511/5 01/10	CIII COLL		T
 			CHLORINATION	
0.5 M	0.5M 1-CI DMB		0.5 M 1-CI DMB	
į i	in CCI ₄		in C ₆ H ₆	
18.9 Me	/Me	3.2 Me	/Me ^{2.7}	
24.2 Me	CH,CI	5.3 Me	-{abcı	
Me H	\ \ \ \	H 55.4		

further enhanced by using cyclohexane as the solvent (see Table III).31 The dichloride patterns obtained by the photochlorination of 0.5 M c- C_6H_{12} in C_6H_6 and of 0.5 M chlorocyclohexane in benzene³² are also shown in Table III.

For DMB the nature of the dichloride patterns is complicated by the fact that these compounds are produced from two monochlorides and that only five out of the seven dichlorides are derived from a specific monochloride. That is, 1-ClDMB is the only precursor for 1,1-Cl₂DMB, 1,1'-Cl₂DMB, and the two 1,4-Cl₂DMBs, while 2-ClDMB is the only precursor for 2,3-Cl₂DMB. The two remaining dichlorides, viz., 1,2-Cl₂DMB and 1,3-Cl₂DMB, can be formed from either monochloride. The yields of these last two dichlorides cannot, therefore, be apportioned between the two monochloride precursors. Within the limits imposed by this restriction, the dichloride yields given in Table I have been utilized to assign sites of attack as a percentage of total attack in the Cl^o/1-ClDMB geminate pairs (Table IV) and in the Cl^o/2-ClDMB geminate pairs (Table V). The two monochlorides of DMB (0.5 M) were also photochlorinated in CCl₄ and in benzene in order to obtain comparable data for Cl[•]/1-CIDMB and Cl^{*}/2-CIDMB diffusive pair reactions. These results are included in Tables IV and V.

The interpretation of the reactivity patterns exhibited by the geminate pair reactions, as summarized in Tables IV and V, is complicated by the necessary absence of data regarding the yields of 1,2-Cl₂DMB and 1,3-Cl₂DMB. The data for the 1-ClDMB geminate pair may be complicated further if there is a solvent effect on the preferred conformation of the 2,3-dimethylbutyl radical³³ because, in the Cl[•]/1-ClDMB geminate pair, this could

Table V. Geminate Pair and Diffusive Pair Sites of Attack as a Percentage of Total Attack by Chlorine Atoms on 2-Chloro-2,3-dimethylbutane

	GEMINATE PAI	R CHLORINATION		
0.5 M DMB	neal DMB	0,5 M DMB	0.5 M DMB	
in CCI4		in 7.5M c-C6H12	in C6H6	
Me Me	Me	Me Me	Me Me	
H CI	Me H CI	Me H CI	Me H CI	
31.3	51.9	55.4	65.6	
	DIFFUSIVE PAIR	j		
	0.5M 2-CI DMB	0.5 M 2-CIDMB]	
	in CCI4	in C6H6		
	21.3 B 6	4.0 Me 1.3		
	21.3 Me H CI	H CI		
	40.2	89.3		

change the relative distances from the geminate Cl* atom to the tertiary H at position 3 and the two methyl groups attached to the 3-carbon. For these reasons, discussion of the data contained in Tables IV and V will be confined to two points. First, comparison of the diffusive pair dichloride yields for 0.5 M 1-ClDMB in CCl₄ with the geminate pair dichlorides derived from 1-ClDMB during the photochlorination of 0.5 M DMB in CCl₄ shows that there is a significantly greater percentage of Cl* attack on the 1'-CH₃ group in the geminate pair (16.9%) than in the diffusive pair (11.6%). Presumably, this reflects the fact that the 1'-CH₃ group is closer to the geminate Cl atom than the other two CH₃ groups. Second, for the Cl^{*}/2-ClDMB geminate pair the percentage of attack at the 3-position increases as the lifetime of the caged geminate pair decreases.

In conclusion, we note that benzene appears to be neither qualitatively nor quantitatively different as an "X" from any other compound that is highly reactive toward free Cl* atoms [cf., X = C_6H_6 and c- C_6H_{12} for both RH = DMB (Figure 1) and RH = $c-C_6H_{12}$ (Figure 2)]. The effect of benzene on M/P ratios does not, therefore, yield any information regarding the structure of the C₆H₆Cl* complex and/or the presence of a third chlorinating species in benzene-containing systems.35

Acknowledgment. We thank Dr. R. W. Impey and Dr. M. L. Klein for their calculation of Cl diffusion coefficients and Dr. J. C. Scaiano for pointing out that reactive cage walls might reduce caged Cl* atom lifetimes to values comparable to molecular rotation times.

Registry No. DMB, 79-29-8; cyclohexane, 110-82-7.

Supplementary Material Available: Tables VI and VII giving percentage yields of mono-, di-, and trichloride products together with M/P ratios for each point shown in Figures 1 and 2 and D/T ratios for each point shown in Figure 3 (2 pages). Ordering information is given on any current masthead page.

⁽³¹⁾ These results are quite consistent with our earlier statement that the nonlinearity observed in the M/P plots (Figures 1 and 2) is due to there being insufficient time available for completely free rotation of the monochlorides. The formation of 1,3- and 1,4-dichlorocyclohexanes does, however, imply that there is a remarkable freedom of rotation of at least some of the geminate c-C₆H₁₁Cl in the cage wall. Perhaps these dichlorides are produced primarily from a small fraction of geminate c-C₆H₁₁Cl that, for strictly "local" reasons, has adequate freedom to rotate.

⁽³²⁾ Photochlorination of 0.5 M chlorocylohexane in neat benzene gave the dichlorides (in percentages) noted: 1,1 (7.7%); trans-1,2 (14.2%); trans-1,3 (17.1%); trans-1,4 (18.7%); cis-1,3-(25.8%); cis-1,4 (14.7%); and cis-1,2

⁽³³⁾ The gauche and anti rotational isomers of DMB are present in the statistical ratio of 2:1 at -180 °C in Freon solvents, and the free energy of activation for the anti-gauche interconversion is 4.3 kcal/mol.³⁴ With such a high barrier, any 1-ClDMB that reacts in-cage with the geminate Cl* atom to form dichlorides is unlikely to relax from the conformation in which it was formed.

⁽³⁴⁾ Lunazzi, L.; Macciantelli, D.; Bernardi, F.; Ingold, K. U. J. Am. Chem. Soc. 1977, 99, 4573-4576.

⁽³⁵⁾ A controversy surrounds the number (two^{8,36,37} or three^{9,38}) and structure $(\pi \text{ or } \sigma)$ of the chlorinating agents involved in photochlorinations in the presence of benzene. It has been argued that a two-intermediate system could be ruled out because, in such a system, "multiple chlorination should

⁽³⁶⁾ Aver'yanov, V. A.; Ruban, S. G. Kinet. Katal. 1986, 27, 485-489. (37) Walling, C. J. Org. Chem. 1988, 53, 305-308. (38) Skell, P. S.; Baxter, H. N., III; Taylor, C. K. J. Am. Chem. Soc. 1983, *105*, 120-121.